Type 4744 Electric Limit Switch

For hazardous areas



Application

Limit switch with type of protection © II 2G Ex de IIC T6 for attachment to pneumatic control valves according to IEC 60534-6-1

Rated travels from 7.5 to 150 mm



The limit switch issues a limit signal whenever the valve travel exceeds or falls below a certain adjusted limit, especially when a valve has reached one of its end positions. This signal is suitable for transferring control signals, for example, to activate visible or audible alarms as well as for connection to centralized control or alarm systems.

Special features

- One or two electric limit switches (possible to override)
- High load capacity, for example, alternating current up to 500 V/10 A
- Attachment to control valves with cast yokes or rod-type yokes according to IEC 60534-6-1 (NAMUR)

Versions

- **Type 4744** (Fig. 1 and Fig. 2)
 - Limit switch with one or two momentary-contact limit switches designed as a position switch conforming to FN 50041
 - Each contact is equipped with one NC contact and one NO contact, acting as a snap-action switch, which can also be switched as a single pole, double throw switch (SPDT).
 - Type of protection: flameproof enclosure
- Type 4744-2 (Fig. 3)
 - Limit switch with one momentary-contact switch for mounting to the rod-type yoke of Series V2001 valves.
 - Type of protection: flameproof enclosure




Fig. 1: Type 4744 Electric Limit Switch with protective cover



Fig. 2: Type 4744 Electric Limit Switch with two momentarycontact switches and protective cover removed



Fig. 3: Type 4744-2 Electric Limit Switch preferably for Series V2001 Valves

Principle of operation

When the limit switch is mounted to the control valve, the valve travel is transmitted by the long lever of the actuator stem to the adjusting lever on the momentary-contact limit switch. This lever actuates the snap-action contact of one of the momentary-contact limit switches when the valve travel reaches the adjusted limit. This switch can be overridden and is equipped with an overrange protection. For the initial adjustment of the limit (switching point), the momentary-contact switch is shifted on the base plate. The adjustment screw is used for fine adjustment. The terminal connection determines whether the limit contact is used either as an NO contact, an NC contact or a double-throw contact (Fig. 4).

For more information on the selection and application of positioners and limit switches, refer to Information Sheet

T 8350.

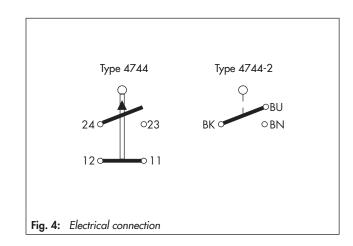


Table 1: Technical data

Limit switch	Туре	4744	4744-2				
Momentary-contact switch		1 or 2	1				
Type of protection		Flameproof enclosure, terminal space in increased safety	Flameproof enclosure				
Load capacity (contact rating)	AC voltage	500 V/10 A Utilization category AC-15	250 V/5 A				
	DC voltage	125 V/10 A 250 V/0.2 A Utilization category DC-12	250 V/0.4 A				
Travel range		7.5 to 100 mm with extended lever up to max. 150 mm	15 mm				
Permissible ambient temperature 1)		−55 to +70 °C	−20 to +75 °C				
Compliance		C € [H]					
Degree of protection		IP 65	IP 66				
Weight	kg (approx.)	1.75	0.4				
Enclosure material		Glass-fiber-reinforced polyester	Thermosetting polymer				

Observe the limits specified in the relevant certificate additionally when the limit switch is used in hazardous areas.

Table 2: Summary of explosion protection approvals

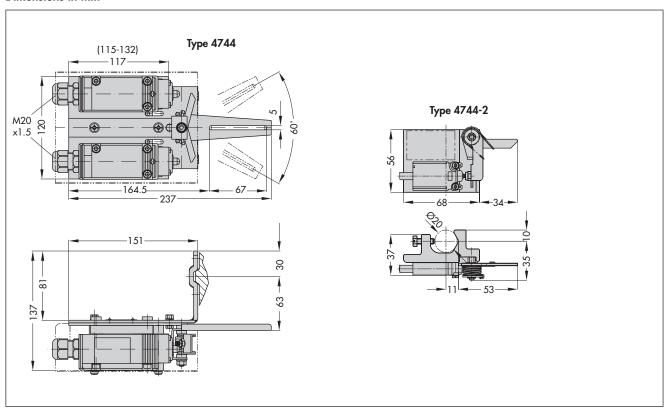
Туре	Certification			Type of protection/comments				
4744 EHI	(c.)	EC type examination certificate	No.	DMT 01 ATEX E 178	II 2G Ex de IIC T6 Gb			
	CX/		Date	2001-12-28	II 2D Ex tb IIIC IP65 T80°C			
	EHE Ex		No.	RU C-DE.08.B.00744				
			Date	2015-01-27	1Ex ed IIC T6 Gb			
			Valid until	2020-01-26				
4744-2	⟨£x⟩	EC type examination certificate	No.	PTB 00 ATEX 1093 X	II 2G Ex db IIC T6-T5			
			Date	2000-12-07	II ZO LX dD IIC 10-13			

2 T 8367 EN

Article code

Electric limit switch	Туре 4744-	х	0	0	х	1	0	0	х
Attachment									
To NAMUR rib		1			4/5				1
To rods for Type 3372 Actuator		2			1				
Version									
Without switches			0	0	3				
One changeover switch			0	0	1				
Two 8070/1-2-S switches			0	0	4				1
One 8070/1-2-S switch			0	0	5				1
Special version									
Without									0
GOST approval Ex de									1

Dimensions in mm



Ordering text

Electric limit switch Type 4744 or

Type 4744-2

Momentary-contact switch $\hspace{0.1cm}$ 1 or 2 functioning as NO

contact or NC contact

For indicating Valve OPEN/CLOSED or

OPEN or CLOSED

T 8367 EN 3

Specifications subject to change without notice

